Jean-Luc Thiffeault

Department of Mathematics University of Wisconsin – Madison

Mathematics Colloquium University of Michigan 4 December 2012

Supported by NSF grants DMS-0806821 and CMMI-1233935



The Taffy Puller

This may not look like it has much to do with stirring, but notice how the taffy is stretched and folded exponentially.

Often the hydrodynamics are less important than the topological nature of the rod motion.

[Movie by M. D. Finn]

[movie 1]



The mixograph

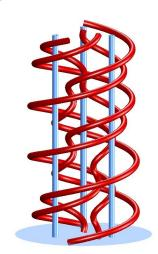
Experimental device for kneading bread dough:





[Department of Food Science, University of Wisconsin. Photos by J-LT.]

Encode the topological information as a sequence of generators of the Artin braid group B_n .



Equivalent to the 7-braid $\sigma_3\sigma_2\sigma_3\sigma_5\sigma_6^{-1}\sigma_2\sigma_3\sigma_4\sigma_3\sigma_1^{-1}\sigma_2^{-1}\sigma_5$

Rod motions 0000

Experiment of Boyland, Aref & Stremler



[movie 2] [movie 3]

[P. L. Boyland, H. Aref, and M. A. Stremler, J. Fluid Mech. 403, 277 (2000)] [Simulations by M. D. Finn.]

Mathematical description

Focus on closed systems.

Periodic stirring protocols in two dimensions can be described by a homeomorphism $\varphi: S \to S$, where S is a surface.

For instance, in a closed circular container,

- φ describes the mapping of fluid elements after one full period of stirring, obtained by solving the Stokes equation;
- S is the disc with holes in it, corresponding to the stirring rods.

Goal: Topological characterization of φ .

Three main ingredients

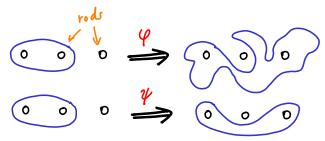
- 1. The Thurston–Nielsen classification theorem (idealized φ);
- 2. Handel's isotopy stability theorem (link to real φ);
- 3. Topological entropy (quantitative measure of mixing).

Isotopy

 φ and ψ are isotopic if ψ can be continuously 'reached' from φ without moving the rods. Write $\varphi \simeq \psi$.

(Defines isotopy classes.)

Convenient to think of isotopy in terms of material loops. Isotopic maps act the same way on loops (up to continuous deformation).



(Loops will always mean essential loops.)

 φ is isotopic to a homeomorphism $\psi,$ where ψ is in one of the following three categories:

- 1. finite-order: for some integer k > 0, $\psi^k \simeq$ identity;
- 2. reducible: ψ leaves invariant a disjoint union of essential simple closed curves, called *reducing curves*;
- 3. pseudo-Anosov: ψ leaves invariant a pair of transverse measured singular foliations, \mathcal{F}^{u} and \mathcal{F}^{s} , such that $\psi(\mathcal{F}^{\mathrm{u}},\mu^{\mathrm{u}})=(\mathcal{F}^{\mathrm{u}},\lambda\,\mu^{\mathrm{u}})$ and $\psi(\mathcal{F}^{\mathrm{s}},\mu^{\mathrm{s}})=(\mathcal{F}^{\mathrm{s}},\lambda^{-1}\mu^{\mathrm{s}})$, for dilatation $\lambda\in\mathbb{R}_+$, $\lambda>1$.

The three categories characterize the isotopy class of φ .

 φ is isotopic to a homeomorphism ψ , where ψ is in one of the following three categories:

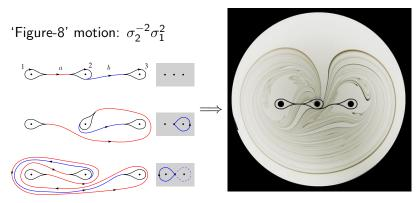
- 1. finite-order (i.e., periodic);
- 2. reducible (can decompose into different bits);
- 3. pseudo-Anosov: ψ stretches all loops at an exponential rate $\log \lambda$, called the topological entropy. Any loop eventually traces out the unstable foliation.

Number 3 is the one we want for good mixing

The Topological program

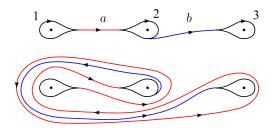
- Consider a motion of stirring elements, such as rods.
- Determine if the motion is isotopic to a pseudo-Anosov mapping.
- Compute topological quantities, such as foliation, entropy, etc.
- Analyze and optimize.

Train tracks: Computing entropy and foliations



exp. by E. Gouillart and O. Dauchot

Thurston introduced train tracks as a way of characterizing the measured foliation. The name stems from the 'cusps' that look like train switches.



$$a \mapsto a\bar{2}\bar{a}\bar{1}ab\bar{3}\bar{b}\bar{a}1a$$
, $b \mapsto \bar{2}\bar{a}\bar{1}ab$

Easy to show that this map is efficient: under repeated iteration, cancellations of the type $a\bar{a}$ or $b\bar{b}$ never occur.

There are algorithms, such as Bestvina & Handel (1995), to find efficient train tracks. (Toby Hall has an implementation in C+++.)

Topological Entropy

As the TT map is iterated, the number of symbols grows exponentially, at a rate given by the topological entropy, $\log \lambda$. This is a lower bound on the minimal length of a material line caught on the rods.

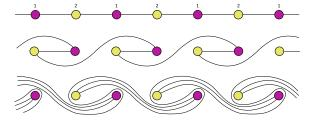
Find from the TT map by Abelianizing: count the number of occurences of a and b, and write as matrix:

$$\begin{pmatrix} a \\ b \end{pmatrix} \mapsto \begin{pmatrix} 5 & 2 \\ 2 & 1 \end{pmatrix} \begin{pmatrix} a \\ b \end{pmatrix}$$

The largest eigenvalue of the matrix is $\lambda = (1 + \sqrt{2})^2 \simeq 5.83$. Hence, asymptotically, the length of the 'blob' is multiplied by 5.83 for each full stirring period.

Optimization

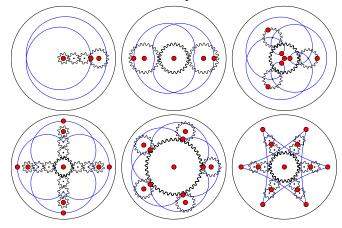
- Consider periodic lattice of rods.
- Move all the rods such that they execute the Boyland et al. (2000) rod motion (Thiffeault & Finn, 2006; Finn & Thiffeault, 2011).



- The dilatation per period is χ^2 , where $\chi=1+\sqrt{2}$ is the Silver Ratio!
- This is optimal for a periodic lattice of two rods (Follows from D'Alessandro et al. (1999)).

Silver Mixers

- The designs with dilatation given by the silver ratio can be realized with simple gears.
- All the rods move at once: very efficient.



Silver Mixers: Building one out of Legos



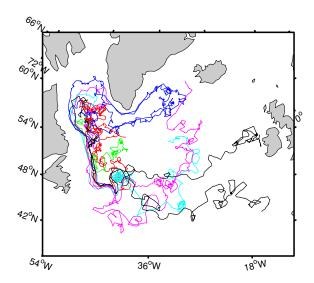
Four Rods



[movie 5] [movie 6]

See [M. D. Finn and J.-L. Thiffeault, *SIAM Review* **53**, 723–743 (2011)] for proofs, heavily influenced by [Boyland & Harrington (2011)]'s work on π_1 -stirrers.

Oceanic float trajectories



Oceanic floats: Data analysis

What can we measure?

- Single-particle dispersion (not a good use of all data)
- Correlation functions (what do they mean?)
- Lyapunov exponents (some luck needed!)

Another possibility:

Compute the braid group generators σ_i for the float trajectories (convert to a sequence of symbols), then look at how loops grow. Obtain a topological entropy for the motion (similar to Lyapunov exponent).

Iterating a loop

It is well-known that the entropy can be obtained by applying the motion of the punctures to a closed curve (loop) repeatedly, and measuring the growth of the length of the loop (Bowen, 1978).

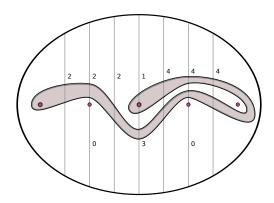
The problem is twofold:

- Need to keep track of the loop, since its length is growing exponentially;
- 2. Need a simple way of transforming the loop according to the motion of the punctures.

However, simple closed curves are easy objects to manipulate in 2D. Since they cannot self-intersect, we can describe them topologically with very few numbers.

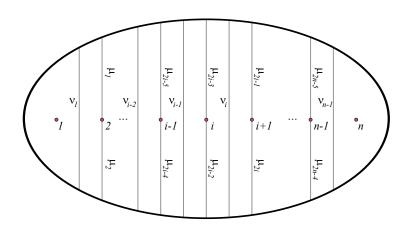
Solution to problem 1: Loop coordinates

What saves us is that a closed loop can be uniquely reconstructed from the number of intersections with a set of curves. For instance, the Dynnikov coordinates involve intersections with vertical lines:



Crossing numbers

Label the crossing numbers:



Now take the difference of crossing numbers:

$$a_i = \frac{1}{2} (\mu_{2i} - \mu_{2i-1}),$$

 $b_i = \frac{1}{2} (\nu_i - \nu_{i+1})$

for i = 1, ..., n - 2.

The vector of length (2n-4),

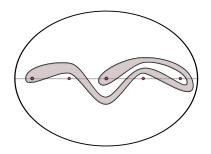
$$\mathbf{u} = (a_1, \ldots, a_{n-2}, b_1, \ldots, b_{n-2})$$

is called the Dynnikov coordinates of a loop.

There is a one-to-one correspondence between closed loops and these coordinates: you can't do it with fewer than 2n - 4 numbers.

A useful formula gives the minimum intersection number with the 'horizontal axis':

$$L(\mathbf{u}) = |a_1| + |a_{n-2}| + \sum_{i=1}^{n-3} |a_{i+1} - a_i| + \sum_{i=0}^{n-1} |b_i|,$$

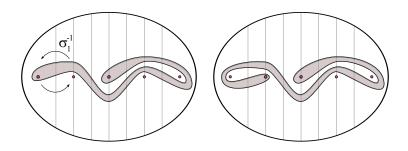


For example, the loop on the left has I = 12.

The crossing number grows proportionally to the the length.

Solution to problem 2: Action on coordinates

Moving the punctures according to a braid generator changes some crossing numbers:



There is an explicit formula for the change in the coordinates!

The update rules for σ_i acting on a loop with coordinates (\mathbf{a}, \mathbf{b}) can be written

$$a'_{i-1} = a_{i-1} - b^{+}_{i-1} - (b^{+}_{i} + c_{i-1})^{+} ,$$

$$b'_{i-1} = b_{i} + c^{-}_{i-1} ,$$

$$a'_{i} = a_{i} - b^{-}_{i} - (b^{-}_{i-1} - c_{i-1})^{-} ,$$

$$b'_{i} = b_{i-1} - c^{-}_{i-1} ,$$

where

$$f^+ := \max(f, 0), \qquad f^- := \min(f, 0).$$

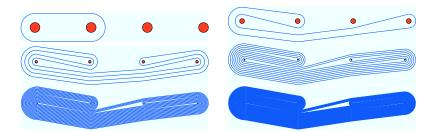
 $c_{i-1} := a_{i-1} - a_i - b_i^+ + b_{i-1}^-.$

This is called a piecewise-linear action.

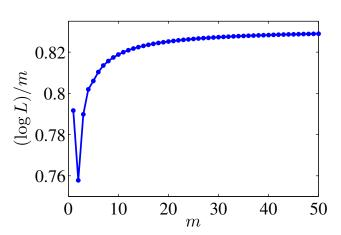
Easy to code up (see for example Thiffeault (2010)).

Growth of L

For a specific rod motion, say as given by the braid $\sigma_3^{-1}\sigma_2^{-1}\sigma_3^{-1}\sigma_2\sigma_1$, we can easily see the exponential growth of L and thus measure the entropy:







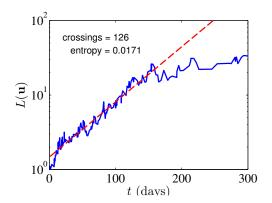
m is the number of times the braid acted on the initial loop.

[Moussafir (2006)]

od motions Topological ingredients Computations Optimization Data analysis Outlook Reference

Oceanic floats: Entropy

10 floats from Davis' Labrador sea data:



Floats have an entanglement time of about 50 days — timescale for horizontal stirring.

Source: WOCE subsurface float data assembly center (2004)

Some research directions

- The nature of the isotopy between the pA and real system.
- Sharpness of the entropy bound (with Sarah Tumasz: arXiv.org/abs/1204.6730).
- Computational methods for isotopy class (random entanglements of trajectories – LCS method, see Allshouse & Thiffeault (2012)).
- 'Designing' for topological chaos (see Stremler & Chen (2007)).
- Combine with other measures, e.g., mix-norms (Mathew et al., 2005; Lin et al., 2011; Thiffeault, 2012).
- 3D?! (lots of missing theory)

- Allshouse, M. R. & Thiffeault, J.-L. 2012 Detecting Coherent Structures Using Braids. Physica D 241, 95-105.
- Bestvina, M. & Handel, M. 1992 Train Tracks for Surface Homeomorphisms. *Topology* **34**, 109–140.
- Binder, B. J. 2010 Ghost rods adopting the role of withdrawn baffles in batch mixer designs. *Phys. Lett. A* **374**, 3483–3486.
- Binder, B. J. & Cox, S. M. 2008 A Mixer Design for the Pigtail Braid. Fluid Dyn. Res. 40, 34-44.
- Bowen, R. 1978 Entropy and the fundamental group. In *Structure of Attractors*, volume 668 of *Lecture Notes in Math.*, pp. 21–29. New York: Springer.
- Boyland, P. L., Aref, H. & Stremler, M. A. 2000 Topological fluid mechanics of stirring. J. Fluid Mech. 403, 277–304.
- Boyland, P. L., Stremler, M. A. & Aref, H. 2003 Topological fluid mechanics of point vortex motions. Physica D 175, 69–95.
- Boyland, P. L., & Harrington, J. 2011 The entropy efficiency of point-push mapping classes on the punctured disk. Algeb. Geom. Topology 11, 2265–2296.
- Cerbelli, S. & Giona, M. 2006 One-sided invariant manifolds, recursive folding, and curvature singularity in area-preserving nonlinear maps with nonuniform hyperbolic behavior. Chaos Solitons Fractals 29, 36–47.
- D'Alessandro, D., Dahleh, M. & Mezić, I. 1999 Control of mixing in fluid flow: A maximum entropy approach. IEEE Transactions on Automatic Control 44, 1852–1863.
- Finn, M. D. & Thiffeault, J.-L. 2011 Topological optimisation of rod-stirring devices. SIAM Rev. 53, 723-743.
- Gouillart, E., Finn, M. D. & Thiffeault, J.-L. 2006 Topological Mixing with Ghost Rods. Phys. Rev. E 73, 036311.
- Handel, M. 1985 Global shadowing of pseudo-Anosov homeomorphisms. Ergod. Th. Dynam. Sys. 8, 373–377.
- Kobayashi, T. & Umeda, S. 2007 Realizing pseudo-Anosov egg beaters with simple mecanisms. In Proceedings of the International Workshop on Knot Theory for Scientific Objects, Osaka, Japan, pp. 97–109. Osaka Municipal Universities Press.
- Lin, Z., Doering, C. R. & Thiffeault, J.-L. 2011 An optimal stirring strategy for passive scalar mixing. J. Fluid Mech. 675, 465–476.
- Mathew, G., Mezić, I. & Petzold, L. 2005 A multiscale measure for mixing. Physica D 211, 23-46.
- Meleshko, V. & Peters, G. W. M. 1996 Periodic points for two-dimensional Stokes flow in a rectangular cavity. Phys. Lett. A 216, 87–96.

- Moussafir, J.-O. 2006 On Computing the Entropy of Braids. Func. Anal. and Other Math. 1, 37–46. http://arXiv.org/abs/math.DS/0603355.
- Stremler, M. A. & Chen, J. 2007 Generating topological chaos in lid-driven cavity flow. Phys. Fluids 19, 103602.
- Sturman, R., Ottino, J. M. & Wiggins, S. 2006 The Mathematical Foundations of Mixing: The Linked Twist Map as a Paradigm in Applications: Micro to Macro, Fluids to Solids. Cambridge, U.K.: Cambridge University Press.
- Thiffeault, J.-L. 2005 Measuring Topological Chaos. Phys. Rev. Lett. 94, 084502.
- Thiffeault, J.-L. 2010 Braids of entangled particle trajectories. Chaos 20, 017516. http://arXiv.org/abs/0906.3647.
- Thiffeault, J.-L. & Finn, M. D. 2006 Topology, Braids, and Mixing in Fluids. Phil. Trans. R. Soc. Lond. A 364, 3251–3266.
- Thiffeault, J.-L., Finn, M. D., Gouillart, E. & Hall, T. 2008 Topology of Chaotic Mixing Patterns. Chaos 18, 033123. http://arXiv.org/abs/0804.2520.
- Thiffeault, J.-L., Gouillart, E. & Finn, M. D. 2009 The Size of Ghost Rods. In L. Cortelezzi & I. Mezić, editors, Analysis and Control of Mixing with Applications to Micro and Macro Flow Processes, volume 510 of CISM International Centre for Mechanical Sciences, pp. 339–350. Vienna: Springer. http://arXiv.org/abs/nlin/0510076.
- Thiffeault, J.-L. 2012 Using multiscale norms to quantify mixing and transport. Nonlinearity 25, R1.
- Tumasz, S. E., & Thiffeault, J.-L. 2012 Topological entropy and secondary folding. http://arxiv.org/abs/1204.6730.
- Thurston, W. P. 1988 On the geometry and dynamics of diffeomorphisms of surfaces. Bull. Am. Math. Soc. 19, 417–431.
- Vikhansky, A. 2003 Chaotic advection of finite-size bodies in a cavity flow. Phys. Fluids 15, 1830-1836.